# Effects of Magnesium Content on Ballistic Performance (R3)

by Dwi Rahmalina

**Submission date:** 26-Nov-2020 05:39AM (UTC+0700)

**Submission ID:** 1457227641

File name: 6b\_AMM.pdf (919.89K)

Word count: 110

Character count: 16590

## Effects of Magnesium Content on Ballistic Performance of Al-8Zn - SiC Composite after Heat Treatment Process

Submitted: 2014-11-14

Revised: 2014-12-17

Accepted: 2014-12-22 Online: 2015-04-20

Bondan T.Sofyan<sup>1, a\*</sup>, Lita Aksari<sup>1</sup>, Ardita Septiani<sup>1</sup> and Dwi Rahmalina<sup>2</sup>

<sup>1</sup>Department of Metallurgy and Materials Engineering, Faculty of Engineering,
Universitas Indonesia, Depok 16424, Indonesia

<sup>2</sup>Department of Mechanical Engineering, Faculty of Engineering, University of Pancasila,
Jakarta 12640, Indonesia

abondan@eng.ui.ac.id

Keywords: Aluminium composite, Silicon carbide, Armour material, Ballistic performance

**Abstract.** SiC – reinforced aluminium composite - have been developed to improve the ballistic performance and mobility of the armour material. Critical to obtaining ballistic resistance is that the materials must be sufficiently hard and strong, especially at the surface where a projectile will first make impact. To achieve this resistance, aluminium alloys can be strengthened by adding Zn, Mg and reinforced with silicon carbide. This research studied the ballistic properties of aluminium composites with varied Mg. The matrix used in this study was an Al-8Zn alloy with 3-5 wt. % Mg. Silicon carbide particulate with 15 % volume fraction was used as strengthening material, which was added to the liquid matrix by stirring at 5000 rpm. The liquid composite was then squeeze cast at a pressure of 72 MPa. Then composites were heat-treated and coated to improve the ballistic performance. Ballistic testing was performed in accordance with ASTM F1233 by using 7.62 calibre projectiles. Microstructural observation was conducted in samples, performed with optical microscope. The results showed that the as-cast hardness of the composite increased with addition of Mg content of 3, 4 and 5 wt. %. The peak hardness after ageing at 200 °C also increased with Mg addition. However, the composites were not able to withstand the 7.62 mm calibre projectile.

#### Introduction

Armour materials are designed to withstand the penetration of projectiles, at which they will rupture or trap the bullets with high impact loading. This requires high toughness at high velocity impact as well as high hardness. Steel has long been used as armour materials, because of its ability to meet the requirement. However, the high density of steel resulted in heavy weight that limits the mobility of the components, parts or vehicles [1-2]. Therefore, alternative materials were seek to substitute steel. High strength aluminium alloy is a very promising for armour application because of its low density and good ballistic impact properties.

Various aluminium armours has been developed; for instance, 5083-H116 via cryomilling technique [3-4], and aluminium laminates [5-7]. Sorensen et al. [8] studied high velocity impact characteristics of 2100 m/s using low-density projectiles on a 7039 aluminium plate. Some studies have improved the mechanical properties of aluminium alloy through manipulating the Zn and Mg content [9-10]. To further improve ballistic characteristics, aluminium is combined with other materials, such as alumina and silicon carbide to form high strength composite materials [11-17]. Karamis et.al [11] developed Al-Cu strengthened with Al<sub>2</sub>O<sub>3</sub> in layered structures. The Al<sub>2</sub>O<sub>3</sub> was found to slower the penetration of 7.62 mm bullet, although the bullet remained fully penetrating to the materials. In other study [12] they found that ballistic impact on Al 6061-T4 – 15 vol. % SiC composite resulted in ductile fracture of the matrix, followed by brittle fracure of the SiC particles. High speed projectile partly melted the the materials due to heat produced by the high friction. Previous results [18] showed that composite with Al-7Si-2.13-0.65Mg as the matrix and 2.8 vol. % of steel ropes were able to withstand projectile of type I and II. However, at type III threat, the material underwent petalling which indicated that it did not have sufficient hardness and toughness to fracture and stop the bullet.

To increase the hardness of the matrix, this research focused on the use of Al-Zn alloy which was added with 3-5 wt. % Mg and strengthened by 15 vol. % SiC particles. The composites were produced by squeeze casting process, which combining the advantages of pressure die-casting and forging technology [19-21].

#### Materials and Methods

The matrix used in this study was Al-8Zn alloy with varied Mg content of 3, 4 and 5 wt. %. silicon carbide particulate of 180 mesh from Sigma-Aldrich was used as the strengthening material with 15 % volume fraction. To increase wettability between silicon carbide surface and the aluminium matrix, the silicon carbide was preheated at 1000 °C for 1 hour. Pure aluminium, zinc and magnesium ingots were used as the starting materials. The ingots were melted in an electric furnace at 850-870 °C, followed by degassing process. The preheated SiC was then poured and stirred with the speed of 5000 rpm. The molten composite was squeeze cast at 72 MPa in a metal mould. The actual composition of the composite is presented in Table 1.

Element	Composition (wt. %)		
	Sample 1	Sample 2	Sample 3
Mg	2.65	3.86	5.08
Zn	8.90	7.25	8.05
Si	11.70	12.86	13.72
Fe	0.81	0.16	0.14
Mn	0.06	0.02	0.01
Ti	0.02	0.01	0.04
Al	Rem	Rem	Rem

Table 1 Actual composition of the composites.

The composite was subsequently solution treated at 500 °C for 1 hour, quenched in water and followed by ageing at 200 °C for 2 hour to increase hardness and toughness of the material. After that the composite was coated with 80 % W - 20 % Co by high velocity oxy-fuel (HVOF) thermal spraying technique. The hardness of coating was 68 HRC. The microstructures were observed through optical microscope and Scanning Electron Microscope (SEM). Mechanical properties were examined through hardness testing. Ballistic testing was performed in accordance with ASTM F1233 by using a projectile at a 90 $^{\circ}$  direction and an NIJ-0101.05 type of bullet with calibre of 7.62 mm. The results were investigated by microstructural examinations to observe perforated areas by measuring the diameter of the projectile perforations.

#### **Results and Discussion**

Fig. 1 shows the effect of Mg alloying on the ageing response of Al8Zn – 15 vol. % SiC composites at 200 °C. It is noted that the addition of Mg from 3 to 5 wt. % increases the as cast hardness of the composites by 15.33 %. After quenched, all the composites posessed almost the same hardness, only differed by 1.09 % with addition of Mg from 3-5 wt. %. It is thought to be due to complete solution of Mg in the Al-8Zn matrix and the entrapment of vacancies during quenching. Mg atom has the biggest atomic diameter (0.160 nm) compared to Al (0.143 nm) and Zn (0.133 nm). Therefore, Mg tends to trap more vacancies during quenching. Because of that, the solid solution strengthening contributed by Mg in the as-cast condition is reduced by the presence of more vacancies. Vacancy-rich clusters that formed during quenching will iniate the nucleation of precipitates during ageing. The Zn atoms will diffuse into the Mg-vacancy clusters and formed MgZn<sub>2</sub> precipitates. It is noticeable that within only 5 minutes of ageing, the hardness of the composites increased by 37.14 % compared to the as-quenched condition or contributed 50.16 % of the peak hardness. This phenomenon was called cluster hardening, in which sub-nanometer atomic

co-clusters of Mg and Zn atoms forms in a massive amount that produced lattice distortion that increased the hardness of the material [19, 20]. These clusters will then grow as precipitates that contribute to the peak hardness of the composites.

The peak hardness of the composite was achieved after 2 hours for all composites. This is similar to the results of Sheu et al [21] that AA7075 – SiC composites obtained their peak hardness within 1-2 hours at 200 °C. The peak hardness of the composite increased with the increase of Mg content in the matrix. The average increase in peak hardness due to Mg addition is 3.29 %, higher than the increase in as-quenched hardness. This indicates that Mg contributes to the precipitation strengthening due to the formation of semi coherent MgZn<sub>2</sub> precipitates, as suggested by Sun et al [22] and Hsieh et al [23]. Aside from that, the Si from SiC may react with Mg to form Mg<sub>2</sub>Si. Kumar et al. [24] found Mg<sub>2</sub>Si precipitates at the interface of SiC and matrix in an Al-Zn-Mg composite strengthened with SiC and solution treated at 485 °C for 90 minutes and aged at 135 °C.

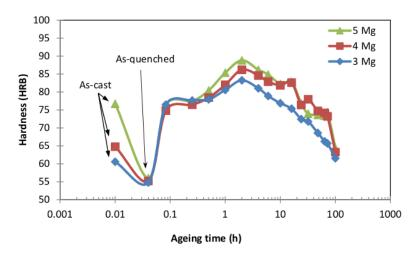


Fig. 1 The ageing curve of Al-8Zn – SiC composite varied with 3, 4 and 5 wt. % Mg content

To understand the strengthening mechanisms by addition of Mg, microstructures of the composite with variation of 3, 4, and 5 wt. % Mg in the peak ageing condition were observed and the results are shown in Fig. 2. In general, the SiC particles are not well distributed in the matrix. The grain size varied with no specific relationship to the Mg content. The addition of Mg seems to not affect the grain size. Second phases are dominant in the grain boundaries. The higher the Mg content, the more second phase particles were found in the grain boundary. It is thought that Mg promotes the formation of Mg<sub>2</sub>Si or MgZn<sub>2</sub> second phases, which contribute to higher as-cast hardness. These second phase precipitates remained in the grain boundaries of the aged samples. By comparing Fig. 2 (c) to 2 (a), we can see that the ageing process seemed to form precipitates within the grains. Some contrast is visible inside the grains in all overaged samples (Fig. 2 (c), (e) and (i)). The contrast may come from the precipitates. The precipitates are possibly Mg<sub>2</sub>Si and MgZn<sub>2</sub> [25]. The addition of Mg leads to more contrast, indicating formation of more precipitates within the grain. This correlates with the increased aged hardness by addition of Mg.

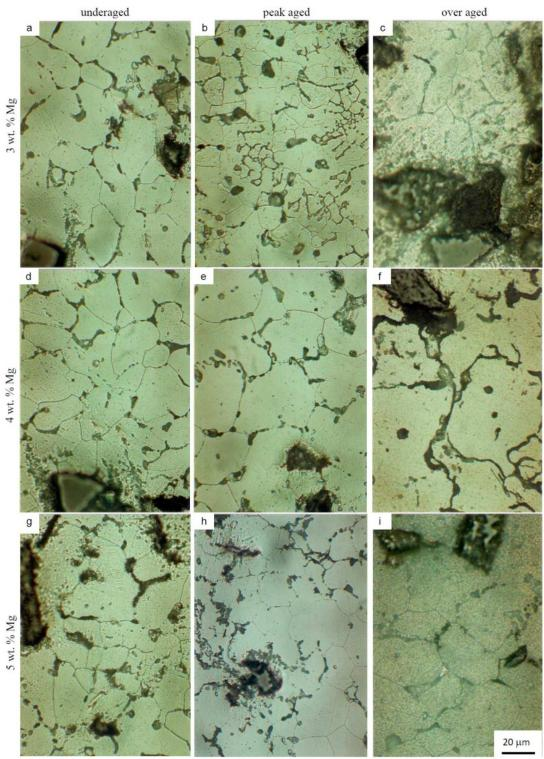


Fig. 2 The evolution of microstructure of Al-8Zn – 15 vol. % SiC composite with varied Mg content of (a - c) 3, (d-f) 4, and (g-i) 5 wt. % during ageing at 200 °C




Fig. 3 Perforation area of a composite plate of Al-8Zn matrix varied with Mg content of: (a,b) 3, (c,d) 4, and (e,f) 5 wt.%, reinforced with 15 % SiC after 7.62 mm calibre of ballistic testing.

Ballistic impact is a high velocity impact using a small mass simulation with a very high strain rate. The ballistic resistance of an armour material is normally characterized in terms of the reciprocal of the areal density of the target material that is required to arrest a particular type of projectile striking with a specific velocity [1, 2]. Fig. 3 demonstrates the perforation area of the front side and backside of the three-layered composite as the result of 7.62 mm calibre projectile. It shows that the composites were not able to withstand the 7.62 mm bullet. The composite with 3 wt. % Mg has lower perforation area than that of higher Mg content. The backside plate of the 3 wt. % Mg containing composite shattered into three parts while other plates fully shattered into small peaces. This condition shows that the toughness of the composites need to be improved to be able to withstand the ballistic impact load.

#### Conclusions

- The higher the Mg content, the higher the as-cast hardness of the Al-8Zn composite with 15 % SiC.
- The composite underwent precipitation hardening which significantly increase the hardness.
   Higher Mg content led to higher peak hardness.
- The age hardening might be contributed by the precipitation of Mg<sub>2</sub>Si and MgZn<sub>2</sub> during ageing, therefore the higher Mg led to higher peak hardness.
- The developed SiC reinforced Al-Zn-Mg composite cannot withstand a 7.62 mm calibre projectile of the ballistic testing.

#### Acknowledgement

Financial support from the Directorate of Research and Community Service Universitas Indonesia through the International Collaborative Research Grant 2013 has been gratefully received. The authors are thankful to PT. Pindad for providing ballistic testing facilities.

#### References

- [1] Dislitbang TNI AD, Desain Rantis 4 x 4 TNI, (2010).
- [2] A.P. Newbery, S.R. Nutt and E.J. Lavernia, Multi-scale Al 5083 for Military Vehicles with Improved Performance, JOM, 58 (4) (2006) 56-61.
- [3] T. Borvik, M.J. Forrestal and T.L. Warren, Perforation of 5083-H116 Aluminum Armor Plates with Ogive-Nose Rods and 7.62 mm APM2 Bullets, Exp. Mech 50 (2010) 969–978.
- [4] T. Lin, Q. Yang, C. Tan, B. Liu and A. McDonald, Processing and Ballistic Performance of Lightweight Armors Based on Ultra-fine-grain Aluminium Composites, J. Mat. Sci. 43 (2008) 7344-7348.
- [5] M. Cohen, Laminated Armor, US Patent No. 6497966, 6 Dec 2001.
- [6] E. di Russo, M. Burrati and S. Veronelli, Aluminium Alloys Composite Plates, US Patent No. 4426429, 8 Dec 1981.
- [7] G. Lasker, Armor, US Patent No. 44264294111097, 29 Oct 1974.
- [8] B.R. Sorensen, K.D. Kimsey and B.M. Love, High-Velocity Impact of Low-Density Projectiles on Structural Aluminium Armor, Int. J. Impact Eng. 35 (12) (2008) 1808-1815.
- [9] A.L. Dons, G. Heiberg, J. Voje, J.S. Mæland, J.O. Løland and A. Prestmo, On the Effect of Additions of Cu and Mg on the Ductillity of AlSi Foundry Alloy Cast with A Cooling Rate of Approximately 3 K/s, Mat. Sci. Eng. A, 413-414 (2005) 561-566.
- [10] B.T. Sofyan, S. Susanti and R.R. Yusfranto, Peran 1 dan 9 w.t. % Zn dalam Proses Pengerasan Presipitasi Paduan Aluminium AA319, Makara, Technol. 12 (1) (2008) 48-54.
- [11] M.B. Karamis, F. Nair and A.A. Cerit, The Metallurgical and Deformation Behaviour of Laminar Metal Matrix Composites after Ballistic Impact, J. Mat. Proc. Tech. 209 (2009) 4880-4889.
- [12] M.B. Karamis, F. Nair and A. Tasdermirci, Analysis of Metallurgical Behavior of Al-SiCp Composites after Ballistic Impact, Comp. Struct. 64 (2004) 219–226.
- [13] G. Arslan and A. Kalemtas, Processing of Silicon Carbide–Boron Carbide–Aluminium Composites, J. Eur. Cer. Soc. 29 (2009) 473–480.
- [14] B. Sebastian, V. Grabulov, L. Sidjanin and M. Pantic, Wire Fence as Applique Armour, Mat. Des. 31 (3) (2010) 1293-1301.
- [15] S.J.E. Boos and C.A. Williams, Composite Armor Material, US Patent No. 6216579, (1998).
- [16] E. Ozsahin and S. Tolun, On the Comparison of the Ballistic Response of Coated Aluminium Plates, Mat. Des. 31 (7) (2010) 3188-3193.
- [17] B. Srivatsha and N. Ramakrishnan, On the Ballistic Performance of the Metallic Materials, Bull. Mater. Sci. 20 (1) (1997) 111-123.
- [18] D. Rahmalina, I. Kusuma, B. Suharno, B.T. Sofyan and E.S. Siradj, Development of Steel Wire Rope-Reinforced Aluminium Composite for Armour Material Using the Squeeze Casting Process, Adv. Mat. Res. 277 (2011) 27 -35.
- [19] S.P. Ringer and K. Hono, Microstructural Evolution and Age Hardening in Aluminium Alloys: Atom Probe Field-Ion Microscopy and Transmission Electron Microscopy Studies, Mat. Charact, 44 (1-2) (2000) 101-131.
- [20] R.K.W. Marceau, A.de Vaucorbeil, G. Sha, S.P. Ringer and W.J. Poole, Analysis of Strengthening in AA6111 during the Early Stages of Aging: Atom Probe Tomography and Yield Stress Modelling, Acta Materialia, 61 (19) (2013) 7285-7303.

- [22] C. Sheu and S. Lin, Ageing Behaviour of SiC<sub>p</sub>-Reinforced AA 7075 Composites. J. Mat. Sci. 32 (1997) 1741-1747.
- [23] Y. Sun, H. Yan, Z. Chen, H. Zhang, Effect of Heat-Treatment on Microstructure and Properties of SiC Particulate-Reinforced Aluminum Matrix Composite. Trans. Nonferrous Met. Soc. China 17 (2007) 318-321.
- [24] J. Hsieh, C. Chao, Effect of Magnesium on Mechanical Properties of Al<sub>2</sub>O<sub>3</sub>/Al-Zn-Mg-Cu Metal Matrix Composites Formed by Squeeze Casting. Mat. Sci. Eng. A212 (1996) 102-107.
- [25] N.V.R. Kumara and E.S. Dwarakadasa, Effect of Matrix Strength on the Mechanical Properties of Al-Zn-Mg/SiC<sub>p</sub> Composites, Comp. A 31 (2000) 1139–1145.
- [26] S.K. Maloney, K Hono, I.J. Polmear and S.P. Ringer. The Effects of A Trace Addition of Silver upon Elevated Temperature Ageing of An Al–Zn–Mg Alloy, Micron. 32 (8) (2001) 741-747.

### Effects of Magnesium Content on Ballistic Performance (R3)

**ORIGINALITY REPORT** 

18% SIMILARITY INDEX

17%

INTERNET SOURCES

13%

**PUBLICATIONS** 

0%

STUDENT PAPERS

#### **PRIMARY SOURCES**



Avinash Pallikere, Robin Qiu, Parhum Delgoshaei, Ashkan Negahban. "Incorporating occupancy data in scheduling building equipment: A simulation optimization framework", Energy and Buildings, 2020

13%

Publication



www.scientific.net

Internet Source

6%

Exclude quotes

Off

Exclude matches

< 3%

Exclude bibliography

Off